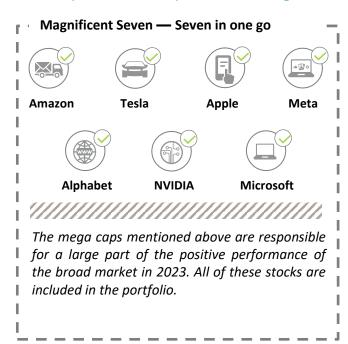
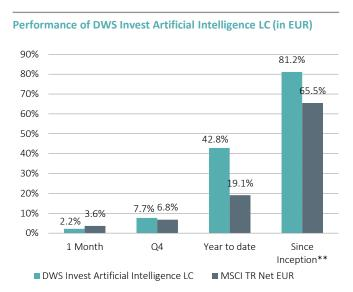


Quarterly Update: DWS Invest Artificial Intelligence LC (ISIN: LU1863263346)

Fund Management Team: Tobias Rommel (Lead), Manuel Mühl, Felix Armbrust, Zequn Zhang Product Specialist Active Equities: Marco Bungart, Martin Caspary





DWS Invest Artificial Intelligence has no official Benchmark. Calculation of performance is based on the time-weighted return and excludes front-end fees. Individual costs such as fees, commissions and other charges have not been included in this presentation and would have an adverse impact on returns if they were included. Past performance is not a reliable indicator of future returns. Source: DWS International GmbH; As of: End of Dec. 23

Market Review Q4:

After a pause in the third quarter of 2023, equity markets continued their rally in Q4 driven by expectations of lower inflation and decreasing interest rates. While the global equity markets showed some downward movement in October, the markets reversed in November and December, and ended close to the all-time highs of 2022.

In October, the events in Israel exacerbated the already tense geopolitical situation significantly, while the interest rate levels showed no sign of a return to lower levels. In November, the increase in share prices was predominantly driven by the prevailing opinion that both the US Federal Reserve and the European Central Bank may have ended the cycle of interest rate hikes fueling hopes for interest rate cuts in the course of 2024. These expectations received an additional boost by the lower-than-expected inflation data

raising hopes of an ending recessionary period and impacting markets positively in December.

Over the quarter, Developed Market (DM) equities outperformed Emerging Market (EM) equities mainly due to continued weakness in mainland China, while tech-heavy markets such as the US and Taiwan were among the biggest performers. The "Al-Boost" continued in Q4 helping the "magnificent seven" tech and Al stocks to continuously dominate the US market while Al-related companies in other regions, like SAP, TSMC, and Samsung also gained positive momentum.

Performance attribution by sector of DWS Invest Artificial intelligence in QTD (in EUR, in %)

	Portfolio weight	Perf. Contribution
Consumer Discretionary	11.99	0.62
Consumer Staples	1.52	0.24
Financials	3.65	0.52
Health Care	4.39	0.15
Industrials	2.62	0.38
Information Technology	53.92	7.10
Communication	19.28	-0.07
FX	0.00	-0.01
Cash	2.63	-0.07
Other	0.00	0.00
Total	100.0	0.4

As of :End of Dec. 2023 ; Source: DWS International GmbH
Past performance is not a reliable indicator of future returns. Allocations are subject to change

Performance attribution by country of DWS Invest Artificial intelligence in QTD (in EUR, in %)

	Portfolio weight	Perf. Contribution
China	10.51	-0.80
France	0.37	-0.11
Germany	3.90	0.50
Israel	1.06	0.13
Japan	1.31	0.15
Korea (South), Republic of	2.05	0.21
Netherlands	2.52	0.68
Singapore	0.81	-0.12
Taiwan (Republic of China)	6.94	1.19
United States	67.92	7.12
Cash	2.63	-0.08
Total	100.0	0.14

As of :End of Dec. 2023 ; Source: DWS International GmbH
Past performance is not a reliable indicator of future returns. Allocations are subject to change without notice

Al Specific News Q4

In the last quarter of 2023, Artificial Intelligence (AI) continued to dominate market discussions and provided support to the overall equity markets. Companies announced new AI-enabled features and product integrations. In the following paragraph, we like to highlight some noteworthy company announcements related to AI.

During the fourth quarter, researchers from Nvidia created an AI agent, called Eureka, that can teach robots to learn complex skills faster. That means that the AI automatically generates code to train the robot and improves by evaluating results and modifying rewards. In addition, Apple announced to integrate AI into Siri, Messages, and Apple Music with new AI features being added to their next iOS version.

In November, Samsung launched its own internal Generative AI (GenAI), called Gauss, to boost employee productivity. Their AI comes in 3 separate models: 1) Gauss Language, a GenAI model that helps employees writing emails and translate content, 2) Gauss Code, helping in-house developers to write code faster, and 3) Gauss Image, to generate or edit images.

In December, Google announced Gemini, its new multimodal Large Language Model (LLM) that can process text, image, video, and audio, and output text, charts, and tables. In addition, Google also announced its new Al-chip TPU V5p and Advanced Micro Devices announced several new products including its next GenAl chips Instinct MI300 A/X to rival Nvidia.

Finally, Microsoft also revealed new Copilot upgrades including GPT-4 Turbo, better DALL-E image generation, and new features like code interpreter. Furthermore, Intuit, an accounting software provider, announced new GenAI features to its tax filing software, TurboTax, which shall assist users and make the tax filing process easier.

Performance Commentary (LC share class)

In Q4 2023, the DWS Invest Artificial Intelligence was up by 7.7%, while the MSCI World TR Net (in EUR) was up 6.8%. Year to Date the DWS Invest Artificial Intelligence outperformed the MSCI World TR Net (EUR) by 23.2% (DWS Invest AI 42.8%, MSCI World 19.6%).

During the past quarter, among the best performing companies were Adyen, Advanced Micro Devices, and Pinduoduo Holdings, while Meituan, SolarEdge Technologies, and Ubisoft lagged in performance. This shows that stocks other than the "Magnificent Seven" can positively contribute to the fund's performance.

Advanced Micro Devices benefitted from its introduction of several new products including its next GenAl chips MI300. This left markets with more conviction that the company is positioned for long-term growth in Al computing. Adyen benefitted from better-than-expected net revenue growth, while Pindoudou continued its success with Temu, an online shopping app. However, SolarEdge Technologies struggled over concerns about the health of the solar end market, Ubisoft faced negative sentiment after it

issued a convertible bond, and Meituan faced headwinds due to margin pressure concerns.

In October, the DWS Invest Artificial Intelligence lost 3.7% in value while the global equity market decreased by 2.7%. The drag in performance came from the Communications, IT and Industrials sectors. In November, the DWS Invest Artificial Intelligence gained 9.5%, outperforming the global equity markets. Positive performance contributions came from the IT, Communication and Consumer Discretionary sector. Following an already strong November, the DWS Invest Artificial Intelligence gained 11.9% in value in December, outperforming the global equity markets with a performance of 9.8%. Positive performance contributions came from the IT, Industrial and Communications sectors.

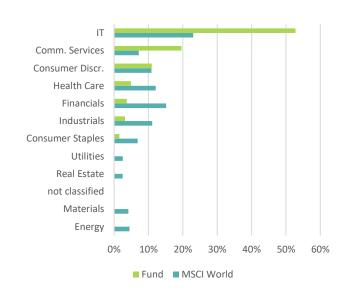
In Q4 the fund benefitted from its positioning in US, Taiwan and Netherlands at country level. At a sector level, the IT, Consumer Discretionary and Financial sectors were the strongest contributors. On a single stock level, Microsoft, TSMC and Amazon were the biggest contributors.

Top 10 holdings and performance:

Portfolio weight:	Performance QTD:	Performance YTD:
7.2%	-1.1%	53%
7.2%	11%	52.5%
5.5%	5.1%	227.4%
4.8%	11.1%	27.9%
4.3%	11.5%	74.8%
3.7%	9.6%	184.2%
3.3%	5.5%	55.8%
3.0%	52%	71.3%
2.7%	8.8%	87.5%
2.5%	10.4%	60.8%
44.1%	12.1%	42.8%
	weight: 7.2% 7.2% 5.5% 4.8% 4.3% 3.7% 3.3% 3.0% 2.7%	weight: QTD: 7.2% -1.1% 7.2% 11% 5.5% 5.1% 4.8% 11.1% 4.3% 11.5% 3.7% 9.6% 3.3% 5.5% 3.0% 52% 2.7% 8.8% 2.5% 10.4%

^{*}In % of fund volume, in EUR; as of: Dec. 2023, source: DWS Investment GmbH Past performance is not a reliable indicator of future returns.

Sector Allocation:



Note: Allocations are subject to change without notice As of: End of December 2023; source: DWS International GmbH, ReportFinder

Current Positioning

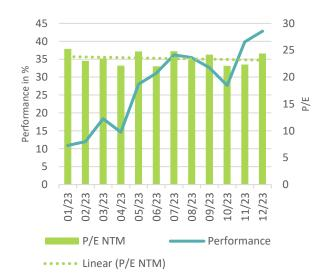
In Q4 2023, we took some profits on stocks from the Information Technology sector, which performed strongly, and we made some new additions to the portfolio increasing our exposure to China. For instance, we took a new position in Kuaishou Technology, a live streaming app and platform for short videos. Kuaishou demonstrates a favorable revenue mix towards its high-margin ad and ecommerce business benefitting from integrating AI into its content generation. Furthermore, we also added Paylocity to the portfolio. Paylocity provides Software-as-a-Service payroll and HR solutions to the middle market and introduced AI Assist, a HCM integration of generative AI, which leverages models from OpenAI to help clients engage with their employees. For example, users can draft ready-tosend announcements, tailor messages to specific audiences, or translate announcements into other languages to reach multilingual employees. We sold our position in Coupang Inc., GoDaddy, Broadcom, and Wiwynn. Overall, we kept the regional exposure relatively stable. We slightly increased our exposure to the Health Care and Communication Services sector, while slightly decreasing our exposure to the

Information Technology and Consumer Discretionary sector. The cash level is currently around 3.5%.

Investment Strategy and Outlook

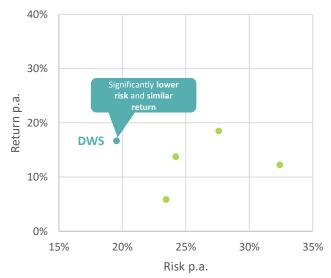
Overall, we are constructive that Q1 2024 will be the economic trough and labor markets will remain robust supporting consumer facing companies. We see opportunity in non-mega cap tech with structural growth potential from innovation. For example, the proliferation of cloud software and infrastructure coupled with easing IT budget restrictions should provide long-term, structural growth. The expansion of AI use cases provide strong earnings-growth potential with improved efficiency and productivity gains. We continue to look for attractive investment opportunities and focus on the value added in terms of risk-adjusted return for the overall portfolio.

Rising Performance at stable valuation levels in our portfolio



Past performance is not a reliable indicator of future returns. Source: Aladdin, DWS International GmbH, as of End of Dec. 2023

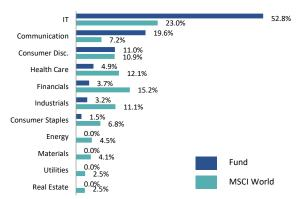
Best Risk/Return Ratio over 5 years compared to peers*



Source: DWS International GmbH; as of: End of Dec. 2023

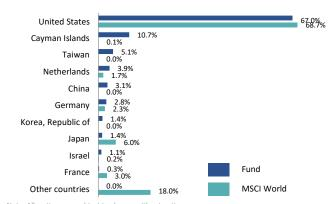
* Morningstar Active Equity Peers with EUR Shareclass and 5 Year Track Record.

Sector allocation



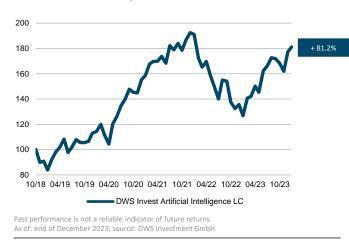
Note: Allocations are subject to change without notice As of: End of December 2023; source: DWS International GmbH, ReportFinder

Country allocation

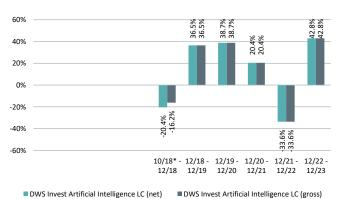


Note: Allocations are subject to change without notice As of: End of December 2023; source: DWS International GmbH, ReportFinder

Performance since Inception



Performance in the last 12-month-periods



Past performance is not a reliable indicator of future returns. As of: End of December 2023; source: DWS International GmbH, ReportFinder

Investment strategy

The objective of the investment policy is to achieve long term capital appreciation. In order to achieve this, the fund invests primarily in companies of the global equity markets whose business will benefit from or is currently related to the evolution of artificial intelligence. In addition, equities of all market capitalizations, stock certificates, participation and dividend right certificates, convertible bonds and equity warrants issued by foreign and domestic companies may be included. When selecting investments, environmental and social aspects and the principles of good corporate governance (ESG aspects) are taken into consideration alongside the financial performance. The selection of individual investments is at the discretion of the fund management

Facts & Figures:

Share Classes*:	LC	LD	FC***	TFC	XC****	
Share Class Currency:	EUR	EUR	EUR	EUR	EUR	
ISIN:	LU1863263346	LU1863263429	LU1863263262	LU1863263858	LU1863263932	
Germany Sec. Code:	DWS2W9	DWS2XA	DWS2XB	DWS2XD	DWS2XC	
Front-end load**:	up to 5.0%	up to 5.0%	0.0%	0.0%	0.0%	
Management fee p.a.****:	1.500%	1.500%	0.750%	0.750%	0.350%	
Running costs (31/12/2022) plus performance- related fee for earnings from securities lending:	1.600%	1.600% 0.000%	0.860% 0.000%	0.860%	0.450%	
Allocation of Income:	Reinvestment	Distribution	Reinvestment	Reinvestment	Reinvestment	
Legal Form:	Luxembourg SICAV Umbrella					
Fund Volume:	861.4mn EUR					
Fiscal Year:	1/1 – 31/12					

^{*)} This document contains details of the share classes LC, LD, FC, TFC, XC only. Please refer to the latest full or simplified sales prospectus for information on possible other share classes; **) Based on the gross investment correspond approx. to 5.26% based on the net investment; ***) Minimum investment for initial subscriptions is 2,000,000 Euros; ****) Minimum investment for initial subscriptions is 2,000,000 Euros; ****) Minimum investment for initial subscriptions is 2,000,000 Euros; ****) Minimum investment for initial subscriptions is 2,000,000 Euros; ****) Minimum investment for initial subscriptions is 2,000,000 Euros; ****) Minimum investment for initial subscriptions is 2,000,000 Euros; ****) Minimum investment for initial subscriptions is 2,000,000 Euros; ****) Minimum investment for initial subscriptions is 2,000,000 Euros; ****) Minimum investment for initial subscriptions is 2,000,000 Euros; ****) Minimum investment for initial subscriptions is 2,000,000 Euros; ****) Minimum investment for initial subscriptions is 2,000,000 Euros; ****) Minimum investment for initial subscriptions is 2,000,000 Euros; ****) Minimum investment for initial subscriptions is 2,000,000 Euros; ****) Minimum investment for initial subscriptions is 2,000,000 Euros; ****) Minimum investment for initial subscriptions is 2,000,000 Euros; ****) Minimum investment for initial subscriptions is 2,000,000 Euros; ****) Minimum investment for initial subscriptions is 2,000,000 Euros; ****) Minimum investment for initial subscriptions is 2,000,000 Euros; ****) Minimum investment for initial subscriptions is 2,000,000 Euros; ****) Minimum investment for initial subscriptions is 2,000,000 Euros; ****) Minimum investment for initial subscriptions is 2,000,000 Euros; ****) Minimum investment for initial subscriptions is 2,000,000 Euros; ****) Minimum investment for initial subscriptions is 2,000,000 Euros; ****)

Risk & Opportunities:

Opportunities:

- Market, sector and company-specific price gains
- Possible exchange-rate chances

Risks:

- Market-, sector- and company-specific price volatility
- Possible exchange-rate risk
- Because of its composition or the techniques used by its managers, the fund is subject to heightened volatility.
 Consequently, unit prices may fluctuate sharply in either direction within short periods of time
- The value of the fund's shares may fall below the price at which the client originally bought them

This marketing communication is intended for professional clients only. Please read the fund prospectus and KID before making a final investment decision

Important Information

DWS is the brand name under which DWS Group GmbH & Co. KGaA and its subsidiaries do business. Clients will be provided DWS products or services by one or more legal entities that will be identified to them in relevant documentation.

This document does not constitute investment advice.

Complete information on the Funds, including all risks and costs, can be found in the relevant current prospectus. Together with the relevant key information document[s], these constitute the only binding sales documents for the Fund. Investors can obtain these documents, together with regulatory information, as well as the latest constitutional documents for the Fund [in German] from DWS Investment GmbH, Mainzer Landstraße 11-17, 60329 Frankfurt am Main and, in case of Luxembourg domiciled Sub-Funds, from DWS Investment S.A., 2, Boulevard Konrad Adenauer, L-1115 Luxembourg, in printed form free of charge, or available in respective languages from Germany: www.dws.de www.etf.dws.com Austria: https://funds.dws.com/at Belgium: https://funds.dws.com/be/NL France: https://funds.dws.com/fr-fr/ Luxembourg: www.dws.lu. Spain: www.dws.es Netherlands: www.dws.nl Ireland: https://funds.dws.com/ie and Sweden: https://funds.dws.com/se. In Italy: https://funds.dws.com/it-it, the prospectus is available to investors in English and the KID in Italian.

The Investment Company may decide to terminate the arrangements made for the marketing of this fund.

Any opinions stated reflect the current assessment of DWS International GmbH and are subject to change without notice.

Forecasts are not a reliable indicator of future performance. Forecasts are based on assumptions, estimates, opinions and hypothetical performance analysis, therefore actual results may vary. Past performance, [actual or simulated], is not a reliable indication of future performance. The calculation of performance uses the BVI (Bundesverband Investment and Asset Management) methodology and therefore does not consider a contingent Upfront Sales Charge.

Tax information can be found in the relevant prospectus.

This document is intended to be a marketing communication, not a financial analysis. Accordingly, it may not comply with legal obligations requiring the impartiality of financial analysis or prohibiting trading prior to the publication of a financial analysis.

According to the information in the sales prospectus distribution of the products mentioned in this document is subject to restrictions of the relevant jurisdictions. This document and the information contained herein may only be distributed and published in jurisdictions in which such distribution and publication is permissible in accordance with applicable law in those jurisdictions. Direct or indirect distribution of this document is prohibited in the USA as well as to or for the account of US persons and persons residing in the USA.

DWS International GmbH, 08.02.2024 / 099695

For Investors in Hong Kong:

The fund is not authorized by the Securities and Futures Commission of Hong Kong, and is not available for subscriptions by investors in Hong Kong, other than to professional investors as stipulated in the Securities and Futures Ordinance. This document has not been reviewed by the Securities and Futures Commission of Hong Kong. Investment involves risk, including possible loss of principal amount invested. Past performance information presented is not indication of future results. The investment returns are denominated in share class dealing currency, which may be a foreign currency. The US/HK dollar-based investors are therefore exposed to fluctuations in the US/HK dollar / foreign currency exchange rates. Investors should read the offering documents for further details, including the risk factors before investing. This document is for information purposes only and is not the basis for any contract to deal in any security or instrument, or for DWS Group GmbH & Co. KGaA or its affiliates ("DWS") to enter into or arrange any type of transaction as a consequence of any information contained here. This document does not constitute an offer, recommendation or solicitation to conclude a transaction and should not be treated as giving investment advice. You are advised to consult your financial adviser before making any investment decision. Although the information provided by third party was compiled from sources believed to be reliable, no liability for any error or omissions is acceptable by DWS, its approved distributors, or its affiliates or any of its directors or employee. The information and opinions contained herein is for general reference only and may change without notice, and should not be relied upon for any investment decision. All third party data (such as MSCI, S&P, Dow Jones, FTSE, Bank of America Merrill Lynch, Factset & Bloomberg) are copyrighted by and proprietary to the provider. This document may include forward looking statements. The forward looking statements expressed constitute the author's judgment as of the date of this material. Forward looking statements involves significant elements of subjective judgments and analyses and changes thereto and / or consideration of different or additional factors could have a material impact on the results indicated. No representation or warranty is made by DWS as to the reasonableness or completeness of such forward looking statement or to any other financial information contained herein. This document is issued by DWS Investments Hong Kong Limited ("DWS HK") and is the property and copyright of DWS HK. This document may not be reproduced or circulated without DWS HK's written consent. The manner of circulation and distribution of this document may be restricted by law or regulation in certain countries, including the United States. All rights reserved.

© 2024 DWS Investments Hong Kong Limited

For Investors in Singapore:

This material is provided to Addressee Only who are Institutional / Accredited Investors in Singapore. Further distribution of this material is strictly prohibited

This advertisement has not been reviewed by the Monetary Authority of Singapore.

The offer or invitation of the shares (the "Shares") of the fund(s), which is the subject of this document, does not relate to a collective investment scheme which is authorised under Section 286 of the Securities and Futures Act 2001 of Singapore, as amended or modified (the "SFA") or recognised under Section 287 of the SFA. The fund(s) is not authorised or recognised by the Monetary Authority of Singapore (the "MAS") and the Shares are not allowed to be offered to the retail public. This document and any other document or material issued in connection with the offer or sale is not a prospectus as defined in the SFA. Accordingly, statutory liability under the SFA in relation to the content of prospectuses does not apply. You should consider carefully whether the investment is suitable for you.

This document has not been registered as a prospectus with the MAS. Accordingly, this document and any other document or material in connection with the offer or sale, or invitation for subscription or purchase, of Shares may not be circulated or distributed, nor may Shares be offered or sold, or be made the subject of an invitation for subscription or purchase, whether directly or indirectly, to persons in Singapore other than (i) to an institutional investor (as defined in the SFA) under Section 304 of the SFA; (ii) to an accredited investor (as defined in the SFA) under Section 305 of the SFA and in accordance with the conditions specified in Section 305 of the SFA and the conditions specified in Regulation 3 of the Securities and Futures (Classes of Investors) Regulations 2018; or (iii) to an institutional investor or accredited investor, otherwise pursuant to, and in accordance with the conditions of, any other applicable provision of the SFA.

Where Shares are subscribed or purchased under Section 305 of the SFA by:

a corporation the sole business of which is to hold investments and the entire share capital of which is owned by one or more individuals, each of whom is an accredited investor; or

a trust whose sole purpose is to hold investments and each beneficiary of the trust is an individual who is an accredited investor,

securities (as defined in Section 2(1) of the SFA) of that corporation or the beneficiaries' rights and interest (howsoever described) in that trust shall not be transferred within six months after that corporation or that trust has acquired the Shares pursuant to an offer made under Section 305 of the SFA except:

to an institutional investor or to a relevant person (as defined in Section 305(5) of the SFA), or to any person arising from an offer referred to in Section 275(1A) or Section 305A(3)(c)(ii) of the SFA;

where no consideration is or will be given for the transfer;

where the transfer is by operation of law;

as specified in Section 305A(5) of the SFA; or

as specified in Regulation 36A of the Securities and Futures (Offers of Investments) (Collective Investment Schemes) Regulations 2005 of Singapore.

For Investors in Thailand:

This material was prepared without regard to the specific objectives, financial situation or needs of any particular person who may receive it. It is intended for information purposes only. It does not constitute investment advice, a recommendation, an offer, solicitation, the basis for any contract to purchase or sell any security or other instrument, or for Deutsche Bank AG or its affiliates to enter into or arrange any type of transaction as a consequence of any information contained herein. Neither Deutsche Bank AG nor any of its affiliates gives any warranty as to the accuracy, reliability or completeness of information which is contained in this document.

For Investors in China:

This Document has been prepared by DWS International GmbH and is intended for the exclusive use by the intended recipients in the People's Republic of China ("PRC"), which, for the purpose of this Document shall exclude Hong Kong Special Administrative Region, Macao Special Administrative Region and Taiwan to whom DWS International GmbH has directly distributed this Document. Information contained herein may not be wholly or partially reproduced, distributed, circulated, disseminated or published in any form by any recipient for any purpose without the prior written consent of DWS International GmbH.

Although information contained herein is believed to be materially correct, DWS International GmbH does not make any representation or warranty, express or implied, to the accuracy, completeness, correctness, usefulness or adequacy of any of the information provided. Neither DWS International GmbH, its affiliates, nor any of their directors, officers, employees, representatives, agents, service providers or professional advisers, successors and assigns shall assume any liability or responsibility for any direct or indirect loss or damage or any other consequence of any person/entity acting or not acting in reliance on the information contained herein.

This Document is for informational purposes only and does not constitute a recommendation, professional advice, solicitation for offer or offer by DWS International GmbH to subscribe, purchase or sell any security or interest of any pooled products in PRC, nor shall it be construed as any undertaking of DWS International GmbH to complete any transaction in relation to any pooled products and services.

This Document has not been and will not be approved by any PRC governmental or regulatory authority. Generally, this Document shall be distributed to specific entities on a private basis and may solely be used by such specific entities who satisfy themselves as to the full compliance of the applicable PRC laws and regulations with all necessary government approvals and licenses (including any investor qualification requirements) in connection with their overseas investment.

For Investors in Indonesia:

This document does not constitute an offer to sell nor a solicitation to buy securities in Indonesia

For Investors in Switzerland:

The foreign collective investment scheme ("CIS") mentioned above has been authorised by the Swiss Financial Market Supervisory Authority (FINMA) for offering to non-qualified investors in Switzerland, pursuant to the Swiss Federal Act on Collective Investment Schemes of June 23, 2006 ("CISA") The Swiss Representative for this CIS is DWS CH AG, Hardstrasse 201, CH-8005 Zurich. The Swiss Paying Agent is Deutsche Bank (Suisse) SA, Place des Bergues 3, CH-1201 Geneva. The current sales document, the articles of association, KID (Key Information Document) as well as the annual and semi-annual reports may upon request be obtained free of charge from the Swiss Representative dws.ch. In respect of the units offered in Switzerland, the place of performance is the registered office of the Representative. The place of jurisdiction shall be at the registered office of the Representative or at the registered office or domicile of the investor.